

an alternative to passive investment management


Curt Cumming

President, Goodwood Inc.

T: 416-203-2522 cscumming@goodwoodfunds.com www.goodwoodfunds.com







Goodwood Inc.: an alternative to passive investment management At Goodwood, our primary objective is to increase wealth by investing in undervalued fixed-income and equity securities. We seek to achieve our objective by consistently adhering to our unique and successful investment approach with a strong focus on equity special events and credit opportunities. Our strategy aims to generate idiosyncratic return profiles with low correlation to the broader market over the long term. Our investment approach focuses on preserving capital through rigorous investment analysis on a position and portfolio basis.

- Fixed-Income Management (SMA and Funds)
- Equity Management (SMA and Funds)
- Special Situations Investing (Limited Partnerships and Funds)

We take great pride in our ability to fulfill the needs of our institutional, advisor, private and corporate client base.



Goodwood Inc.: an alternative to passive investment management

Our investment process covers multiple fixed income mandates that offer unique risk-adjusted investment return profiles focused on the preservation of capital through extensive and rigorous investment analysis on a position and portfolio basis



Goodwood Milford Fund LP -

long/short corporate bond strategy with equity exposure

Goodwood Milford Fund Trust -

RSP eligible, long/short corporate bond strategy with equity exposure

Investment Grade Bond -

long only segregated managed accounts, customized, investment-grade bonds

ESG-Conscious Investment Grade Bond -

long only segregated managed accounts, customized, ESG conscious investment-grade bonds

Managed Account Solutions -

retail or institutional, customized, long only investment-grade bonds





Goodwood Milford Fund – Fundserv Pooled Fund

- An alternative to traditional fixed-income strategies
- Established in 2006, the Fund combines multiple asset classes to produce an uncorrelated return profile throughout the economic and interest rate cycle
- Long/short credit mandate focused on utilizing income and equity analysis to identify corporate bond and to a lesser extent,
 equity opportunities, that represent the greatest reward for the respective capital structure risk
- Core strategy of investing in corporate bonds selected to provide higher levels of coupon income and potential capital gains from credit upgrades and credit-enhancing events
- Long/short credit-focused strategy has a flexible mandate, allowing the Fund to generate returns in a rising (or falling)
 interest rate environment
- The Fund offers weekly liquidity and is available for purchase in registered accounts (RRSP, RESP, RRIF, RDSP, TFSA, etc.)

Goodwood Milford Fund - Fundserv Pooled Fund





CHRIS CURRIE
Portfolio Manager | CFA
ccurrie@goodwoodfunds.com

| Compound Return (%) March 31, 2024 | 1 Mo | YTD | 1 Yr | 3 Yr | 5 Yr | 10 Yr | Inception |
|---|------|-------|-------|-------|------|-------|-----------|
| Goodwood Milford Fund LP | 0.97 | 2.91 | 1.43 | 0.41 | 4.38 | 4.63 | 10.11 |
| iShares Core Canadian Universe Bond ETF | 0.50 | -1.24 | 2.05 | -1.60 | 0.19 | 1.85 | - |
| iShares Canadian Corporate Bond ETF | 0.54 | 0.04 | 5.42 | -0.17 | 1.44 | 2.43 | - |
| S&P/TSX Composite TR Index | 4.14 | 6.62 | 13.96 | 9.11 | 9.96 | 7.67 | 6.87 |

Performance returns above are calculated for the founding Class of Units for the Goodwood Milford Fund LP - Class S Units. Other class or series, including the Goodwood Milford Fund Trust may charge different fees and/or have different holdings and therefore returns between classes and Funds may vary. Performance data from certain market indices/ETFs are provided in this presentation for information purposes only. See full disclosure page.

Goodwood Milford Fund LP

S&P/TSX Composite TR Index

iShares Core Canadian Universe Bond Index ETF

Investment Awards:

2021 - GMR Top Performer Award: Alternatives - Credit-Focused 3-Year Return

2021 - GMR Top Performer Award: Alternatives – Credit Focused 1 Year Return

2019 - Canadian Hedge Fund Awards: Overall Best Hedge Fund Category

2019 - Canadian Hedge Fund Awards: Best 1-Year Return Category

2018 - Canadian Hedge Fund Awards: Best 5-Year Return Category

2017 - Canadian Hedge Fund Awards: Best 5-Year Return Category

2016 - Canadian Hedge Fund Awards: Best 5-Year Sharpe Ratio Category

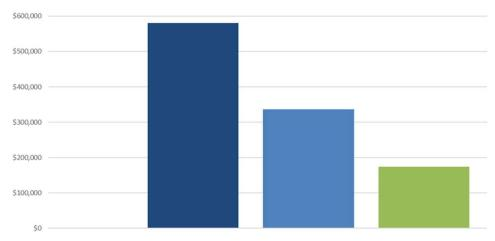
2015 - Canadian Hedge Fund Awards: Best 5-Year Sharpe Ratio Category

2014 - Canadian Hedge Fund Awards: Best 5-Year Return Category

2012 - Canadian Hedge Fund Awards: Best 3-Year Sharpe Ratio Category

2012 - Canadian Hedge Fund Awards: Best 3-Year Return Category

Growth of \$100,000 Invested Jan 1, 2006







Investment-Grade Bonds - Segregated Account (SMA)

- The Goodwood investment-grade bond mandate's objective is to preserve capital and provide a high rate of cash coupon income and capital gains due to credit improvements and credit rating upgrades
- The strategy is well diversified in position size, industry sectors and term-to-maturity. The portfolio invests in very liquid issues; for safety, the portfolio may invest in Canadas or Provincials and manages duration exposure rather than create a perpetual short-duration portfolio. The flexible, tactical approach allows the mandate to capitalize on inefficiencies in fixed-income markets
- The SMA mandate invests in approximately 25 investment-grade fixed-income securities, targeting 150-200 basis points returns over 5-year Canadas
- ETFs and mutual funds cannot provide the term structure of owning the actual bond (i.e. \$1000 Par received upon maturity), this mandate invests directly in investment-grade corporate bonds which flows income and maturity proceeds directly into the segregated account



INVESTMENT-GRADE BONDS - SEGREGATED ACCOUNT

long only segregated managed accounts, customized, investment-grade bonds



CURT CUMMING

President, Chief Financial Officer ccumming@goodwoodfunds.com

| Security | Weight | Moody's | Fitch | S&P | DBRS | Sector | YTM | Effective Duration |
|--|--------|---------|-------|------|------------|---------------------|-------|---------------------------|
| Altagas Ltd 4.638% 05/15/2026 | 4% | | BBB | BBB- | | Utilities | 5.14% | 2.04 |
| Bell Canada 4.55% 09/02/2030 | 4% | Baa1 | | BBB+ | BBB (high) | Technology | 4.81% | 5.09 |
| BMW Canada 4.76% 02/10/2025 | 4% | A2 | | Α | | Consumer | 5.05% | 0.91 |
| BP Capital Markets 3.47% 05/15/2025 | 4% | A2 | A+ | A- | | Energy | 5.03% | 1.15 |
| CAE INC C28 5.541% 06/12/2028 | 4% | | | BBB- | | Industrials | 5.11% | 3.67 |
| Canada Housing Trust FRN 03/15/2027 | 4% | Aaa | | | AAA | Financials | 5.15% | 0.15 |
| Canada Post 4.08% 07/16/2025 | 4% | Aaa | | | AAA | Industrials | 4.59% | 1.32 |
| Choice Properties REIT 6.003% 06/24/2032 | 4% | | | BBB | BBB (high) | Real Estate | 5.21% | 6.37 |
| CI Financial Corp 3.759% 05/26/2025 | 4% | Baa2 | | | BBB | Financials | 6.38% | 1.17 |
| CNHI Capital Canada Ltd. 5.50% 08/11/2026 | 4% | Baa2 | BBB+ | BBB | | Industrials | 4.94% | 2.26 |
| Dollarama 5.084% 10/27/2025 | 4% | | | | BBB | Consumer | 4.97% | 1.54 |
| George Weston Ltd 4.115% 06/17/2024 | 4% | | | BBB- | BBB | Consumer | 5.46% | 0.29 |
| Hydro One 4.39% 03/01/2034 | 4% | A3 | | | A (high) | Utilities | 4.68% | 7.88 |
| Merc-Benz CA 5.14% 06/29/2026 | 4% | A2 | А | Α | А | Consumer | 4.76% | 2.16 |
| Ontario Power Generation 4.922% 07/19/2032 | 4% | A3 | | BBB+ | A (low) | Utilities | 4.66% | 6.69 |
| Province of B.C. MTN 5% 06/18/2031 | 4% | Aaa | | AA | AA (high) | Government Activity | 4.20% | 6.05 |
| RBC 5.235% 11/02/2026 | 4% | A1 | AA- | Α | AA | Financials | 4.75% | 2.43 |
| Rogers Communications 4.25% 04/15/2032 | 4% | Baa3 | BBB- | BBB- | BBB (low) | Technology | 5.07% | 6.59 |
| Saputo CB-29 5.25% 11/29/2029 | 4% | Baa1 | | | BBB | Consumer | 4.86% | 4.79 |
| South Coast BC Transportation Authority 3.05% 06/04/2025 | 4% | Aa2 | | | AA | Industrials | 4.65% | 1.21 |
| Telus Corp 3.75% 01/17/2025 | 4% | Baa2 | BBB | BBB | BBB | Technology | 5.13% | 0.85 |
| Toronto Dominion 4.344% 01/27/2026 | 4% | A1 | | Α | AA | Financials | 4.91% | 1.80 |
| Toyota Credit Canada 5.29% 07/13/2026 | 4% | A1 | | A+ | | Financials | 4.70% | 2.19 |
| TransCanada Pipeline FRN 06/09/2024 | 4% | Baa2 | BBB+ | BBB+ | BBB (high) | Energy | 6.21% | 0.02 |
| VW Credit Canada Inc. 5.8% 11/17/2025 | 4% | A3 | | BBB+ | | Consumer | 5.10% | 1.59 |

| Compound Return (%) March 31, 2024 | 1 Mo | 3 Мо | 6 Mo | YTD | 1 Yr | 2 Yr | Yield to Maturity | Effective Duration |
|---|------|------|------|------|------|------|-------------------|--------------------|
| Investment Grade Corporate Bond SMA | 0.3 | 0.4 | 3.3 | 0.4 | 3.6 | 2.4 | 5.1 | 2.7 |
| iShares Core Canadian Universe Bond ETF | 0.5 | -1.2 | 6.9 | -1.2 | 2.1 | -0.1 | 4.4 | 7.1 |
| iShares Canadian Corporate Bond ETF | 0.5 | 0.0 | 7.7 | 0.0 | 5.4 | 2.1 | 5.1 | 5.7 |

Performance returns above are displayed for the founding Investment-Grade Corporate Bond Mandate referencing sources believed to be reliable. Performance is not guaranteed, and past performance is not indicative of future results and may not be repeated. Performance data from certain market indices/ETFs is provided for information purposes only (Source: iShares by Blackrock). These ETFs are not a benchmark of the Mandate's portfolio but rather are displayed for comparison purposes to the broad market. The Investment Grade Bond Mandate is part of a third-party investment manager SMA account program for which Goodwood Inc. acts as sub-advisor. The UMA mandates are only available to clients of the third-party und account program. Portfolio holdings subject to change. Investment-Grade Bond UMA Yield to Maturity and Effective Duration as of April 2, 2024. Portfolio holdings subject to change. See full discrease and the subject to change in the subject to change





ESG-Conscious Investment-Grade Bonds – Segregated Account

- The Goodwood environmental, social and (corporate) governance ("ESG") conscious investment-grade bond mandate's objective is to preserve capital and generate income by investing in bonds with good relative ESG performance and attractive coupons
- Goodwood uses a disciplined, fundamental approach to constructing investment-grade bond portfolios that they believe may reward investors with capital gains due to credit improvements and credit rating upgrades
- The ESG-conscious strategy is diversified in position size, industry sectors and term-to-maturity
- The SMA mandate invests in approximately 30-40 fixed-income securities issued by companies that have achieved good scores in a third-party ESG valuation process; for safety, the mandate may also invest in green bonds issued by the Federal and Provincial governments and their agencies
- The return target is 50-200 basis points over 5-year Canadas



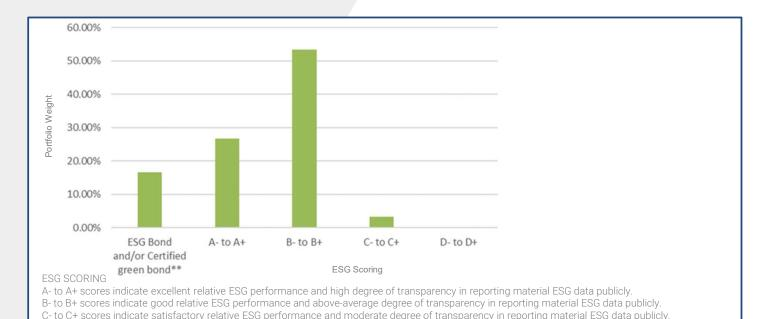
ESG-CONSCIOUS BONDS - SEGREGATED ACCOUNT

ESG-conscious investment-grade bonds, long-only segregated managed accounts, customized.



CURT CUMMING

President, Chief Financial Officer ccumming@goodwoodfunds.com



**ESG Bond & Certified green bond, Flagged by Refinitiv Database, Not scored by Refinitiv Eikon, Green bond data from the Climate Bonds Initiative (CBI),

D- to D+ scores indicate poor relative ESG performance and insufficient degree of transparency in reporting material ESG data publicly.

Compound Return (%) March 31, 2024 Yield to Maturity* Effective Duration* 1 Mo 3 Mo 6 Mo YTD 1 Yr ESG-Conscious Investment-Grade Bond UMA 0.6 0.6 5.6 0.6 4.7 4.9 3.4 iShares Core Canadian Universe Bond ETF** 6.9 7.1 0.5 -1.2 -1.22.4 4.4 iShares Canadian Corporate Bond ETF** 0.5 0.0 7.7 5.4 5.1 5.1 0.0

Performance returns above are displayed for the founding ESG-Conscious Investment-Grade Corporate Bond Mandate referencing sources believed to be reliable. Performance is not guaranteed, and past performance is not indicative of future results and may not be repeated. Performance data from certain market indices/ETFs is provided for information purposes only (Source: iShares by Blackrock). These ETFs are not a benchmark of the Mandate's portfolio but rather are displayed for comparison purposes to the broad market. **ETF is not ESG focused. The ESG-Conscious Investment Grade Bond Mandate is part of a third-party investment manager SMA account program Convicts Goodwood Inc. acts as sub-advisor. The UMA mandates are only available to clients of the third-party manager's advisors who are part of the third-party UMA account program. All ESG Score data is collected from Refinitiv Eikon, a third-party source believed to be reliable, but the accuracy or completeness of the information is not guaranteed. ESG score ratings as of April 2, 2024 based on target portfolio weightings. ESG-Conscious Investment-Grade Bond UMA Yield to Maturity and Effective Duration as of April 2, 2024. Portfolio holdings subject to change. See full disclosure page.



GOODWOOD COMPLIANCE & RISK MANAGEMENT STRATEGY

| | Compliance & Regulatory Oversight | Member of Canadian Investment Regulatory Organization (CIRO) High Standards of Compliance, Monitoring & Management of Investment, Operational and Regulatory Risk Comprehensive Policies & Procedures Manual & Compliance Regime Daily Chief Compliance Officer Oversight: Katie Sherkey, CFA Member of CIPF - Canadian Investor Protection Fund (CIPF) Coverage |
|---|---|--|
| | Investment/Portfolio Risk Management | Highly successful management team with extensive investment experience & proven track records Monthly Investment Policy Statement Review and KYC/Suitability Investment Review Third Party Fund Administrator – independent price verification Daily Portfolio Monitoring: market, liquidity, leverage, diversification, etc. Daily Concentration, Exposure & Sector Analysis, and Trade Review (Daily Risk Reports) |
| | Operational Risk Management | Internal Control Processes & Procedures (AML/BCP/Cyber/Outsourcing etc.) Weekly Investment Committee Meetings - Investment Committee Chairman: Peter Puccetti, CFA Regular Internal/External Regulatory & Operational Audits (KPMG LLP, Fund Auditor) |
| + | Conflicts of Interest | Best interest of clients Alignment of Interest Avoidance/Disclosure Appointment of Independent Review Committee (IRC) for relevant funds |

DISCLOSURE



Goodwood Inc., is an investment dealer and manages the Goodwood Funds and may provide investment advisory services to other investment vehicles, and segregated managed accounts, each a client. Commissions, trailing commissions, management fees and expenses all may be associated with fund investments. Please read the offering memorandum or prospectus before investing. Past performance of the Goodwood Funds does not guarantee future results. No assurances or guarantees can be given or implied concerning future investment results or any investment index. Future returns may differ significantly from the past due to economic and market conditions and other factors. Investments within portfolios, and therefore, portfolios, involve risk and the possibility of loss, including a permanent loss of principal. No representation is being made that any investment will or is likely to achieve profits or losses similar to those described. There can be significant differences between hypothetical performance results and the actual results subsequently achieved by any particular trading program. Performance returns within are calculated for the founding Class of Units for the Goodwood Milford Fund LP. Other class or series or strategies, may charge different fees and/or have different holdings and therefore returns between classes and Funds may vary. Fund returns are net of all fees. Past performance is not indicative of future results. The returns are net of all management fees, expenses and incentive performance fees. The Investment Grade Bond Mandate and ESG-Conscious Investment Grade Bond Mandate are part of a third-party investment manager SMA account program for which Goodwood Inc. acts as sub-advisor. The UMA mandates are only available to clients of the third-party manager's advisors who are part of the third-party UMA account program. Performance data from certain market indices/ETFs (S&P/TSX Composite TRI, iShares Core Canadian Universe Bond ETF and iShares Canadian Corporate Bond ETF) are provided in this presentation

The information contained herein is delivered on a strictly confidential basis to each recipient solely to enable the persons receiving this presentation to learn about Goodwood Inc. and the Goodwood Funds and does not constitute an offer to any other person or to the public generally to subscribe for or otherwise acquire any securities offered or managed by Goodwood Inc. The information contained herein is drawn from sources believed to be reliable, but the accuracy or completeness of the information is not guaranteed. This is not a solicitation or an offer to buy or sell the securities mentioned herein. This is not a recommendation and does not take into account whether any product or transaction is suitable for any particular investor. The information contained herein is based upon our analysis and interpretation and drawn from sources believed to be reliable, but the accuracy or completeness of the information is not guaranteed. The Goodwood Funds and/or the principals, officers, directors, employees of Goodwood Inc. may have a position in the securities mentioned herein and may make purchase and/or sales of these securities from time to time. Our valuations may contain forward-looking information which is subject to change. Actual results or performance may differ materially from those expressed or implied in this document as a result of unforeseen events and their effects on our valuations and opinions. The Goodwood Milford Fund LP and Goodwood Milford Fund Trust are offered by Offering Memorandum which contain important information about the funds, including management fees, other charges and expenses and should be read carefully before investing.

Distribution of this information to any person other than the original recipient thereof or those persons, if any, retained to advise the recipients thereof with respect to these materials is unauthorized, and any disclosure of any of this information without Goodwood Inc.'s prior written consent is prohibited. Each recipient of these materials, by accepting delivery of this information, agrees to the foregoing and further agrees to make no photocopies of this information, or of any documents delivered in connection with or attached to this presentation. Distribution of this information in certain jurisdictions may be restricted by law. Persons into whose possession this information comes must inform themselves about and observe any such restrictions.

CONFLICTS OF INTEREST: Principals of Goodwood Inc. ("Goodwood") may, from time to time, accept officer positions and/or directorships and/or provide services to or have other relationships with companies unrelated to Goodwood, including issuers in which clients are invested. In this circumstance, that company would be considered under relevant securities law to be a "connected issuer" to Goodwood. Currently, Goodwood MVR Investors, Inc. and MV Realty Holdings, LLC ("MVR") are considered connected issuers to Goodwood. Goodwood may also provide services to other issuers in which clients are not invested.